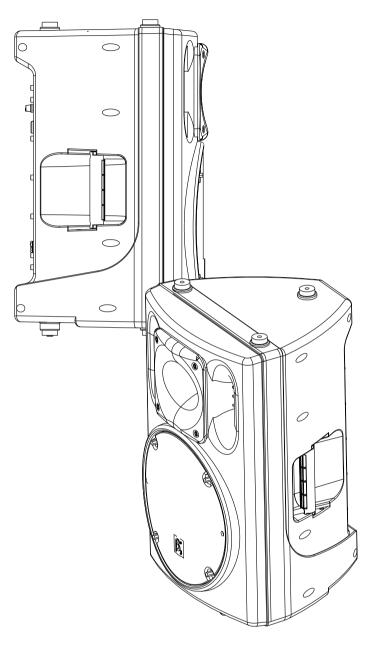


V152a Two Way15" Full Range Active Speaker V Series Pro Loudspeaker System

User Manual





SAFETY INSTRUCTIONS

PLEASE READ THIS MANUAL FIRST

Thank you for a buying β_3 product. Read this manual first as it will help you operate the system properly. Please keep this manual for future reference.

A WARNING: This product must be installed by professionals. When using hanging brackets or rigging other than those supplied with the product, please ensure they comply with the local safety codes.



CAUTION: TO REDUCE THE RISK OF ELECTRIC SHOCK, DO NOT REMOVE COVER (OR BACK). NO USER-SERVICABLE PARTS INSIDE. REFER SERVICING TO QUALIFIED PERSONNEL.



The exclamation point within an equilateral triangle is intended to alert you to the presence of important operating and servicing instructions.

ATTENTION: Don't refit the system or spare parts without being authorized as this will void the warranty.

A WARNING: Don't place naked flames (such as candles) close to the equipment.

- 1. Read the instruction manual first before using this product.
- 2. Please keep this manual for future reference
- 3. Pay attention to all warnings.
- 4. Obey all operating instructions.
- 5. Do not expose this product to rain or moisture.
- 6. Clean this equipment with a dry cloth.
- 7. Do not block any ventilation openings. Install according to manufacturer's instructions .
- 8. Do not install this product near any heat source, such as a, heater, burner, or any other equipment with heat radiation .
- 9. Only use spare parts supplied by the manufacturer.
- 10. Pay attention to the safety symbol on the outside of the cover.



CONTENT

INTRODUCTION	- 3
Features	- 3
Description	- 3
Applications	- 3
AMPLIFIER MODULE	- 4
Amplifier Module	- 4
INSTALLATION	- 5
Mounting Accessories	- 5
Installation Reference	- 5
TECHNICAL SPECIFICATION	- 6
Technical Sheet	- 6
Frequency Response Curve and THD Curve ————	- 6
2D Dimension	- 7



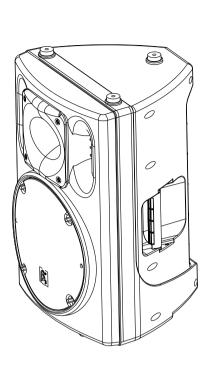
INTRODUCTION

V152a

Two Way15" Full Range Active Speaker

Features

- Compact light weight design, versatile sound reinforcement.
- High output SPL and sensitivity.
- Built-in digital amplifier provides abundant energy.
- Heavy duty protective front grill.
- Pole mount socket for speaker stand.
- Suitable as a main system with or without sub speaker.



V Series Pro Loudspeaker System

Description

V152a V series is designed for prtalble and installed applications. The integrated polymer PVC cabinet design ensures durability and full natural high performance sound.

3[®] V152a is a full range active speaker with a 500W Class D amplifier module. The high powered 15" woofer delivers powerful low frequency and the 34mm Titanium compression driver delivers high definition mid/high frequencies.

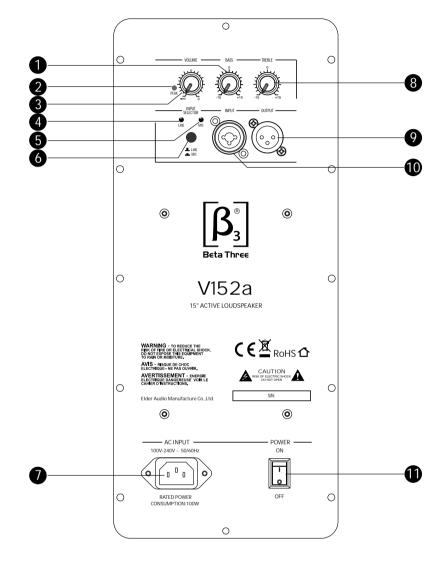
Applications

- Church
- Auditorium
- Conference room
- Small performance
- Multifunctional hall





Amplifier Module



- 1. Bass control
- 2. PEAK indicator
- 3. Volume control
- 4. Line input signal indicator
- 5. Microphone input signal indicator

- 6. Line/microphone selector
- 7. Power supply input
- 8. Treble control
- 9. Line output
- 10. Line/microphone input
- 11. Power ON/OFF switchl



β₃ Beta Three

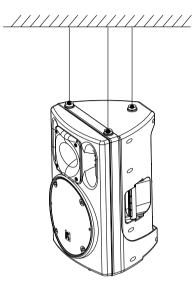
Installation Accessories(Optional)

1. Speaker stand

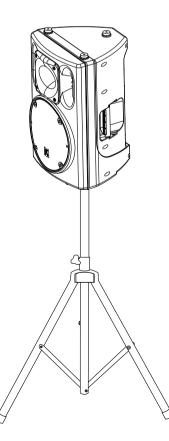


Installation Reference

1.Reference A



2.Reference B



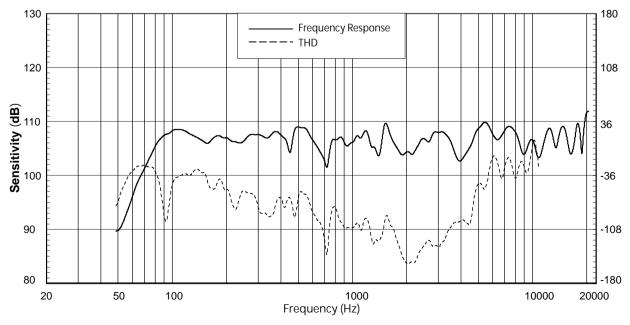
Warning: Make sure the mounting accessories safety factor not less than 5:1 or meet the local standard during installation.



Specification

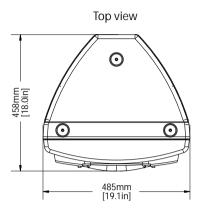
Frequency response(-3dB):	50Hz-20kHz
Max.SPL:	128dB
Dispersion(H × V):	85° × 75°
Transducer:	1 × 15" Woofer
	1 × 34mm Compression Driver
Rated impedance:	8 Ohms
Connector:	XLR for input, XLR for output
Input:	Channel one (Mic/Line) balanced input
Input impedance(line):	20Kohm balanced input, 10Kohm unbalanced input
Input level:	0 dBV (0.775V rms, 1.0 V peak)Line-100Hz
Input overloading level:	Maximum input level 8 V peak
Wire connection:	pin 1: ground; pin2: signal +; pin3: signal -
Heat radiation:	Forced air-cooled drives
Power cable:	IEC 3 pin power connector
Safety voltage range:	AC 100V-240V~50Hz/60Hz
Amplifier power output:	500W
Cabinet:	Polypropylene injection moulding
Flying/ Mounting accessories :	Hanging point, supporting seat
Handle:	Two side
Painting:	Powder coated grill
Cabinet dimension(WxDxH):	485 × 458 × 727mm(19.1 × 18.0 × 28.6in)
Packing dimension(WxDxH):	545 × 515 × 800mm(21.5 × 20.3 × 31.5in)
Net weight:	23.5kg(51.7 lbs)
Gross weight:	26.5kg(58.3 lbs)

Frequency response curve & THD curve

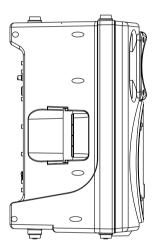




2D Dimension

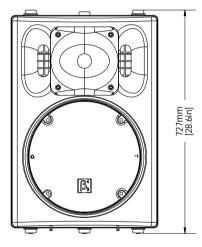


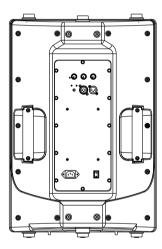
Side view



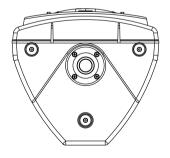
Front view

Back view





Bottom view



Notes:

