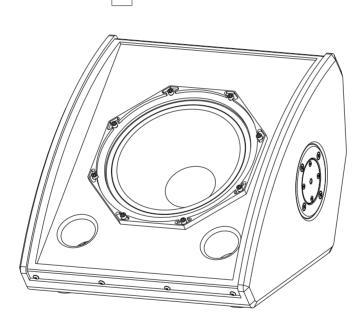


CPM108P

8" Two-way Full Range Active Coaxial Speaker

CPM SERIES COAXIAL SPEAKERS

User Manual





0

SAFETY INSTRUCTIONS

PLEASE READ THIS MANUAL FIRST

Thank you for a buying β_3 product. Read this manual first as it will help you operate the system properly. Please keep this manual for future reference.

WARNING: This product must be installed by professionals. When using hanging brackets or rigging other than those supplied with the product, please ensure they comply with the local safety codes.



CAUTION: TO REDUCE THE RISK OF ELECTRIC SHOCK, DO NOT REMOVE COVER (OR BACK). NO USER-SERVICABLE PARTS INSIDE. REFER SERVICING TO QUALIFIED PERSONNEL.



The exclamation point within an equilateral triangle is intended to alert you to the presence of important operating and servicing instructions.

lacksquare ATTENTION: Don't refit the system or spare parts without being authorized as this will void the warranty.

A WARNING: Don't place naked flames (such as candles) close to the equipment.

- 1. Read the instruction manual first before using this product.
- 2. Please keep this manual for future reference
- 3. Pay attention to all warnings.
- 4. Obey all operating instructions.
- 5. Do not expose this product to rain or moisture.
- 6. Clean this equipment with a dry cloth.
- 7. Do not block any ventilation openings. Install according to manufacturer's instructions .
- 8. Do not install this product near any heat source, such as a, heater, burner, or any other equipment with heat radiation .
- 9. Only use spare parts supplied by the manufacturer.
- 10. Pay attention to the safety symbol on the outside of the cover.



CONTENT

| INTRODUCTION | - 3 |
|---|-----|
| Features | - 3 |
| Description | - 3 |
| Applications | - 3 |
| AMPLIFIER MODULE | - 4 |
| Amplifier Module | - 4 |
| INSTALLATION | - 5 |
| Mounting Accessories | - 5 |
| Installation Reference | - 5 |
| TECHNICAL SPECIFICATION | - 6 |
| Technical Sheet | - 6 |
| Frequency Response Curve & Distortion Curve | - 6 |
| 2D Dimension | - 7 |



CPM108P CPM Series Coaxial Speakers

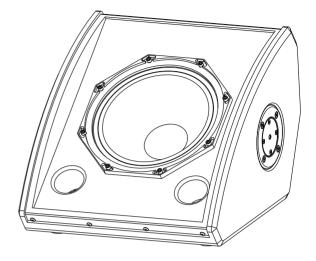


CPM108P

8" Two-way Full Range Active Coaxial Speaker

Features

- Two transducers two way full range speaker with coaxial horn, computerized stimulation design.
- New generation Class D amplifier, durable and reliable.
- Performance enhanced with built-in DSP.
- HF horn is mounted on the LF axis.
- Used for full range sound reinforcement and can be used as ground monitor speaker.
- Apply to monitor, conference system and small scale performance.
- Flexible installation according to actual application.



Description

3[®]CPM108p is a 10" Two-way Full Range Coaxial Speaker. Strict quality control during the R&D, manufacturing, materials inspection, procedure inspection and shipment inspection make sure every unit meets the high standard demand.

The cabinet is made of high intensity PLY board. Special multilayer black painting with scratch-resistand and eroderesistand feature protect the cabinet surface perfect. Selected POLYESTER damping materials absorb cabinet stand wave effectively. Built-in crossover circuit and different voltage output give the user more options.

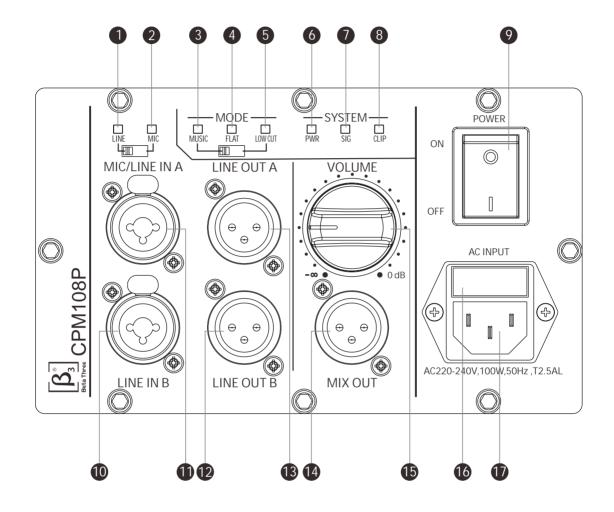
Aiming at this special cabinet, the transducers used are optimized by our experienced engineers who focus on the magnetic system and vibration system. To get the excellent performance, the engineers take a lot of advanced technology to decrease the magnetic impendence and lower the magnetic leakage, and not increase the transducer weight.

Applications

- Church
- Small Auditorium
- Conference room
- Small performance
- Multifunctional hall



Rear Panel Amplifier Module



- 1, Line input signal indicator
- 2、 Microphone input signal indicator
- 3、Music mode
- 4、Flat mode
- 5、Low cut mode
- 6、Power indicator

- 7、Signal indicator
- 8、Clip indicator
- 9、 Power ON/OFF switch
- 10、Line input B
- 11、 Line/microphone input A
- 12、Line output B

- 13、 Line/microphone output A
- 14、MIX output
- 15、Volume control
- Protection fuse. Use only fuse of the correct amp rating.
- Power supply input. Make sure that the voltage is set for your country's correct voltage.



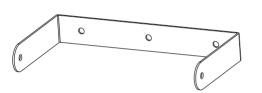
Mounting Accessories(Optional)

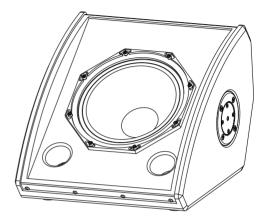
M10 mounting points are very convenient and efficient for the different application with special brackets.

Installation Reference

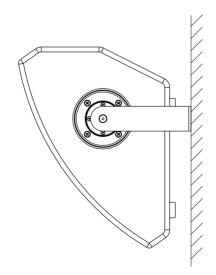
1.Reference A

1. U-Bracket





2.Reference B



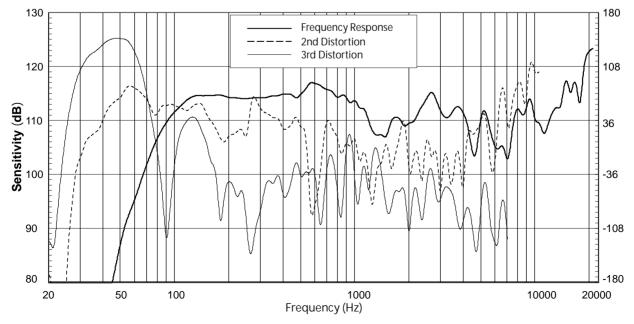
Warning: Make sure the mounting accessories safety factor not less than 5:1 or meet the local standard during installation.



Specification

| Frequency response(-3dB): | 90Hz-20kHz |
|--|---|
| Max.SPL: | 118dB/124dB(PEAK) |
| Transducer: | 1 × 8" Woofer |
| | 1 x 44mm Compression Driver |
| Rated impedance: | 8 Ohms |
| Connector: | XLR for input, XLR for output |
| Input: | Channel one (Mic/Line) balanced input |
| Input impedance(line): | 20Kohm balanced input, 10Kohm unbalanced input |
| Input level: | 0 dBV (0.775V rms, 1.0 V peak)Line-100Hz |
| Input overloading level: | Maximum input level 8 V peak |
| Wire connection: | pin 1: ground; pin2: signal +; pin3: signal - |
| Heat radiation: | Forced air-cooled drives |
| Power cable: | IEC 3 pin power connector |
| Safety voltage range: | AC 220V-240V~, 50/60Hz |
| Power supply consumption power(static) : | 20W |
| Amplifier power output : | 100W |
| Cabinet: | Plywood,wedge shaped |
| Mounting accessories : | 2 × M10 Mounting points |
| Handle: | 1 × Wooden handles |
| Painting: | Cabinet coated by Polyurethane paint; grille is powder coated |
| Cabinet dimension(W x D x H): | 340 × 379 × 303mm(13.4 × 14.9 × 11.9in) |
| Packing dimension(W x D x H): | 470 × 385 × 440mm(18.5 × 15.2 × 17.3in) |
| Net weight: | 10.5kg(23.1 lb) |
| Gross weight: | 12.5kg(27.5 lb) |
| | |

Frequency response curve & Distortion curve



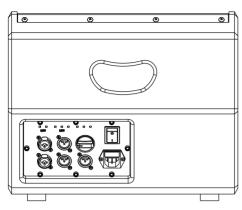
TECHNICAL SPECIFICATION

CPM108P CPM Series Coaxial Speakers

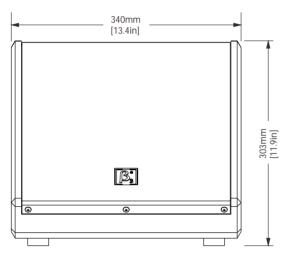


2D Dimension

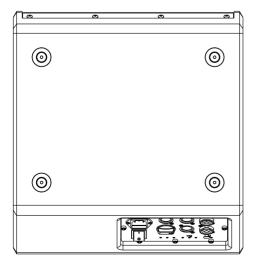
Back view



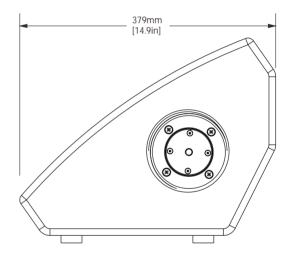
Front view



Bottom view



Side view



Notes:

